Product data sheet

Specifications





Harmony, Socket, separate contact, 6/12 A, relay type RXM2/RXM4, spring clamp terminal

RXZE2S114S

① Discontinued on: 01 April 2021

• End-of-service on: 16 June 2021

! Discontinued

Main

Range of product	Harmony Relay
Product or component type	Socket
Contact terminal arrangement	Separate
Product compatibility	Plug-in relay RXM with 2 C/O contact Plug-in relay RXM with 4 C/O contact
Shape of pin	Flat
Device short name	RXZ
Sale per indivisible quantity	10

Complementary

[Ith] conventional free air thermal current	12 A 2 C/O relays 6 A 4 C/O relays
[Ue] rated operational voltage	< 250 V AC
Connections - terminals	Spring clamp terminals (push 'n stay), 1 x 0.51 x 1.5 mm² (AWG 20AWG 16) flexible with cable end Spring clamp terminals (push 'n stay), 1 x 0.51 x 1.5 mm² (AWG 20AWG 16) solid without cable end
Fixing mode	Clip-on (35 mm symmetrical DIN rail)
Marking	CE
Width	31 mm
Net weight	0.073 kg

Environment

Standards	IEC 61984
Product certifications	CSA GOST Lloyd's UL
Ambient air temperature for storage	-4085 °C
Ambient air temperature for operation	-4055 °C
IP degree of protection	IP20 conforming to EN/IEC 60529
Dielectric strength	2500 V

Packing Units

Unit Type of Package 1	PCE
Number of Units in Package 1	1
Package 1 Height	3.65 cm
Package 1 Width	3.1 cm
Package 1 Length	9.4 cm
Package 1 Weight	40 g

Offer Sustainability

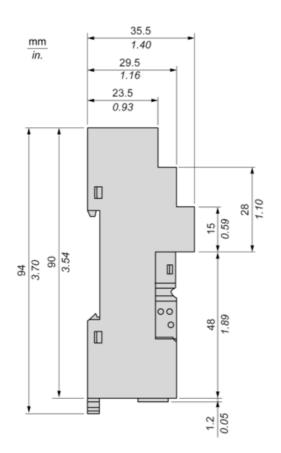
Sustainable offer status	Green Premium product
REACh Regulation	REACh Declaration
REACh free of SVHC	Yes
EU RoHS Directive	Pro-active compliance (Product out of EU RoHS legal scope) EU RoHS Declaration
Toxic heavy metal free	Yes
Mercury free	Yes
China RoHS Regulation	China RoHS declaration
RoHS exemption information	Yes
Environmental Disclosure	Product Environmental Profile
California proposition 65	WARNING: This product can expose you to chemicals including: Nickel compounds, which is known to the State of California to cause cancer, and Di-isodecyl phthalate (DIDP), which is known to the State of California to cause birth defects or other reproductive harm. For more information go to www.P65Warnings.ca.gov

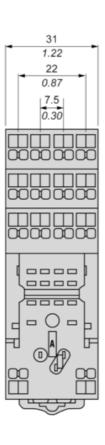
Contractual warranty

Warranty 18 months

Dimensions Drawings

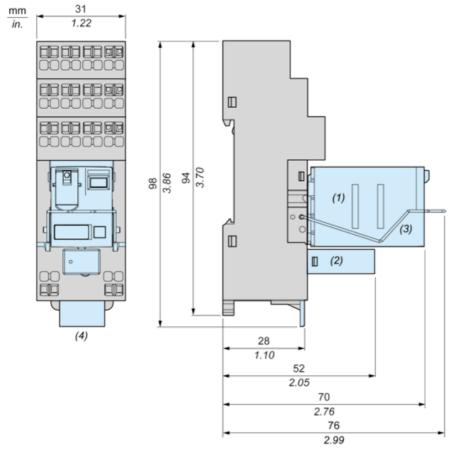
Socket Only





Dimensions Drawings

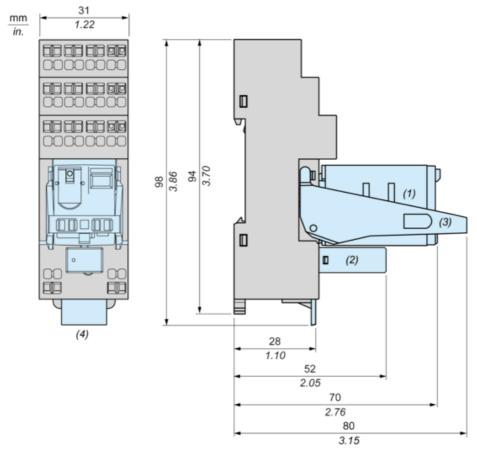
Socket with Relay and Metal Maintaining Clamp



- (1) Relay
- (2) Protection module
- (3) Maintaining clamp
- (4) Legend

Dimensions Drawings

Socket with Relay and Plastic Maintaining Clamp

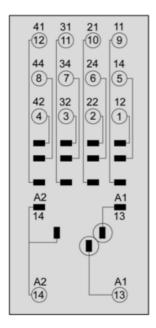


- (1) Relay
- (2) Protection module
- (3) Maintaining clamp
- (4) Legend

RXZE2S114S

Connections and Schema

Wiring Diagram



Product data sheet

RXZE2S114S

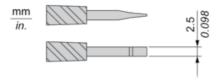
Connections and Schema

Wiring Recommendations

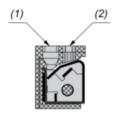
Exposed Conductor Length



Flat-Blade, Parallel-tip, 2.5 mm diameter



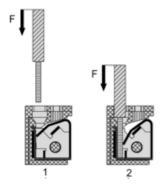
Cable Hole and Tool Hole



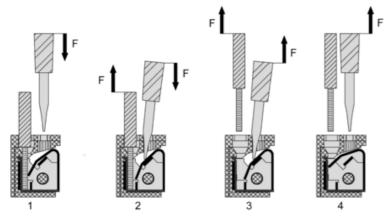
- (1) Cable Hole
- (2) Tool Hole

Installation and Uninstallation

Installation : Push In (Insert cable)



Uninstallation : Pull Out (Remove cable)



Recommended replacement(s)

RXZE2S114S is replaced by:



Push in socket with clamp, Harmony, for RXM relays, 12A 2CO, 6A 4CO, push in terminals, separate contact

RXZE14P