

Light block with body fixing collar, Harmony XB5, plastic, orange, integral LED, 24...120V AC DC

ZB5AVBG5

① Discontinued on: 13 January 2023

(!) Discontinued

Important message: All colored LED are replaced with a single Universal LED block for use with new illuminated heads (more information at se.com/harmonyxb4 or se.com/harmonyxb5)

Main

Range of product	Harmony XB5				
Product or component type	Complete body/light block assembly				
Device short name	ZB5				
Fixing collar material	Plastic				
Sale per indivisible quantity	1				
Connections - terminals	Screw clamp terminals, <= 2 x 1.5 mm² with cable end conforming to EN 60947-1 Screw clamp terminals, >= 1 x 0.22 mm² without cable end conforming to EN 60947-1				
Light source	Protected LED				
Bulb base	Integral LED				
Light source colour	Orange				

Complementary

- comprehensive				
CAD overall width	30 mm			
CAD overall height	42 mm			
CAD overall depth	32 mm			
Terminals description ISO n°1	(X1-X2)PL			
Net weight	0.022 kg			
Tightening torque	0.81.2 N.m conforming to EN 60947-1			
Shape of screw head	Cross compatible with Philips no 1 screwdriver Cross compatible with pozidriv No 1 screwdriver Slotted compatible with flat Ø 4 mm screwdriver Slotted compatible with flat Ø 5.5 mm screwdriver			
[Ui] rated insulation voltage	600 V (pollution degree 3) conforming to EN 60947-1			
[Uimp] rated impulse withstand voltage	6 kV conforming to EN 60947-1			
Signalling type	Steady			
[Us] rated supply voltage	24120 V AC/DC at 50/60 Hz			
Supply voltage limits	19.2132 V DC 21.6132 V AC			
Service life	100000 h at rated voltage and 25 °C			

Surge withstand	1 kV conforming to IEC 61000-4-5		
Device presentation	Basic sub-assemblies		
Environment			
Protective treatment	TH		
Ambient air temperature for storage	-4070 °C		
Ambient air temperature for operation	-4070 °C		
Electrical shock protection class	Class II conforming to IEC 60536		
Standards	UL 508 EN/IEC 60947-5-4 CSA C22.2 No 14 JIS C8201-5-1 EN/IEC 60947-1 EN/IEC 60947-5-1 JIS C8201-1		
Product certifications	DNV BV GL UL listed LROS (Lloyds register of shipping) CSA		
Vibration resistance	5 gn (f= 2500 Hz) conforming to IEC 60068-2-6		
Shock resistance	30 gn (duration = 18 ms) for half sine wave acceleration conforming to IEC 60068-2-27 50 gn (duration = 11 ms) for half sine wave acceleration conforming to IEC 60068-2-27		
Resistance to fast transients	2 kV conforming to IEC 61000-4-4		
Resistance to electromagnetic fields	10 V/m conforming to IEC 61000-4-3		
Resistance to electrostatic discharge	6 kV on contact (on metal parts) conforming to IEC 61000-2-6 8 kV in free air (in insulating parts) conforming to IEC 61000-2-6		
Electromagnetic emission	Class B conforming to IEC 55011		
Packing Units			
Unit Type of Package 1	PCE		
Number of Units in Package 1	1		
Package 1 Height	3.5 cm		
Package 1 Width	5.4 cm		
Package 1 Length	6 cm		
Package 1 Weight	20 g		
Unit Type of Package 2	S02		
Number of Units in Package 2	100		
Package 2 Height	15 cm		
Package 2 Width	30 cm		
Package 2 Length	40 cm		
Package 2 Weight	2.318 kg		
Offer Sustainability			
Sustainable offer status	Green Premium product		
REACh Regulation	REACh Declaration		
REACh free of SVHC	Yes		
EU RoHS Directive	Pro-active compliance (Product out of EU RoHS legal scope)		

EU RoHS Declaration

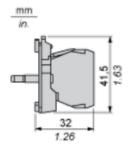
Mercury free	Yes
China RoHS Regulation	China RoHS declaration
RoHS exemption information	Yes
Environmental Disclosure	Product Environmental Profile
Circularity Profile	End of Life Information
WEEE	The product must be disposed on European Union markets following specific waste collection and never end up in rubbish bins
California proposition 65	WARNING: This product can expose you to chemicals including: Lead and lead compounds, which is known to the State of California to cause cancer and birth defects or other reproductive harm. For more information go to www.P65Warnings.ca.gov
Contractual warranty	
Warranty	18 months

Product data sheet

ZB5AVBG5

Dimensions Drawings

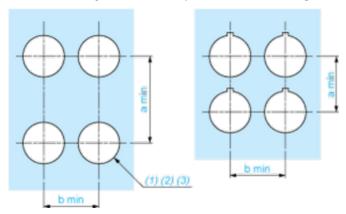
Dimensions



Mounting and Clearance

Panel Cut-out for Pushbuttons, Switches and Pilot Lights (Finished Holes, Ready for Installation)

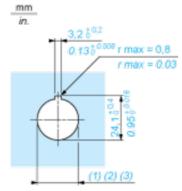
Connection by Screw Clamp Terminals or Plug-in Connectors or on Printed Circuit Board



- (1) Diameter on finished panel or support
- (2) For selector switches and Emergency stop buttons, use of an anti-rotation plate type ZB5AZ902 is recommended.
- (3) Ø22.5 mm recommended (Ø22.3 $_0^{+0.4}$) / Ø0.89 in. recommended (Ø0.88 in. $_0^{+0.016}$)

Connections	a in mm	a in in.	b in mm	b in in.
By screw clamp terminals or plug-in connector	40	1.57	30	1.18
By Faston connectors	45	1.77	32	1.26
On printed circuit board	30	1.18	30	1.18

Detail of Lug Recess

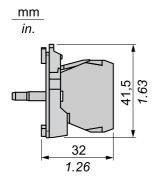


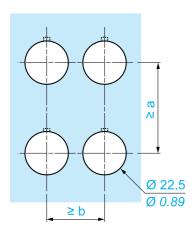
- (1) Diameter on finished panel or support
- (2) For selector switches and Emergency stop buttons, use of an anti-rotation plate type ZB5AZ902 is recommended.
- (3) Ø22.5 mm recommended (Ø22.3 $_0^{+0.4}$) / Ø0.89 in. recommended (Ø0.88 in. $_0^{+0.016}$)

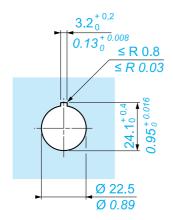
ZB5AVBG5

Technical Illustration

Dimensions







		a (mm)	a (in.)	b (mm)	b (in.)
		40	1.57	30	1.18
ZBE••••	ZBV●●●				
		40	1.57	30	1.18
ZBE••••4	ZBV•●●4				
		45	1.77	32	1.26
ZBE••••3	ZBV•••3				
		30	1.18	30	1.18
ZBE70●●●	ZBV●●7				
		40	1.57	30	1.18
ZBE••••9	ZBV•••9				
		50	1.97	30	1.18
ZBE••••5	ZBV•••5				
		40	1.57	30	1.18
ZBRT●	ZBRV1				

Recommended replacement(s)

ZB5AVBG5 is replaced by:



Complete body/light block assembly, Harmony XB5, plastic, universal LED, body/fixing collar, 24...120V AC DC

ZB5AVBG1